

# PERALTA COMMUNITY COLLEGE DISTRICT DEPARTMENT OF FINANCE & ADMINISTRATION

# MEASURE A BOND CAPITAL PROJECT DRAW DOWN REPORT

EXPENDITURES, ENCUMBRANCES, & COMMITMENTS

Measure A Bond Citizen Oversight Committee
July 21, 2016



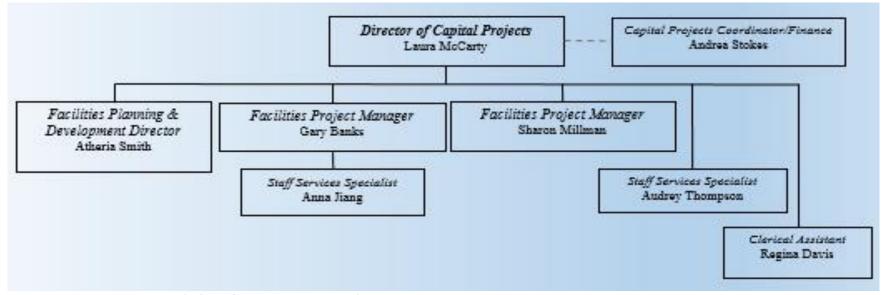








### Bonds Team Organizational Structure



#### **Re-Envisioning Expectations**

- Reconcile Bonds Cash/Budget/Project Budgets
- Recalibrate Projects Scope, Schedule and Budget
- Reset Expectations Community Engagement
- Reallocating Bond Resources through Shared Governance
- Facilities Master Planning











## **Table of Contents**

| I.   | Definitions                                      | 4  |
|------|--|----|
| II.  | Measure A Bond Funds Allocation by College       | 5  |
| III. | Bond Sales                                       | 6  |
| IV.  | Square Footage by College                        | 7  |
| A.   | Measure A Bond Expenditures by College           | 8  |
|      | Berkeley City College                            | 9  |
|      | College of Alameda                               | 10 |
|      | Laney College                                    |    |
|      | Merritt College                                  | 16 |
|      | District-Wide                                    |    |
| В.   | District-Wide Capital and Modernization Projects | 21 |











# **Table of Contents**

| C. | Total Recap for Furniture, Fixtures, & Equipment and IT/Computers | 22 |
|----|---|----|
| D. | District Administrative Center (DAC)                              | 23 |
| E. | Program Management  | 26 |
| F. | Details of Overhead   | 28 |
| G. | Overall Recap   | 29 |
| H. | Capital Outlay Summary  | 30 |
| I. | Measure A – Financial Audit Report, Unqualified Audit Findings    | 32 |

# **Definitions**

### **Encumbrances**

Encumbrances are the recognition of commitments that will subsequently become expenditures when goods and services are received or the title is received. Encumbrances are posted for documents such as purchase estimates, purchase orders, and contracts.

### Expenditures

An expenditure is any outflow of cash from an institution or business. The expenditure may include both operating expenses as well as purchase of assets. Operating expenses are costs of doing business and become a liability, while capital expenditures remain an asset.

#### Commitments

Commitments are funds that are reserved for existing planned projects that are for Board approved projects which will be encumbered when actual contracts are executed.

#### Funds are reserved for:

- Existing projects to ensure the completion of the project.
- New projects pending resources such as: construction managers, other consultants, and/or allocated State matching funds; as these resources become available to implement the project.

### Measure A Bond Funds Allocation by College

\$25,418,017

Berkeley City College

\$74,132,151

College of Alameda

\$141,728,164

Laney College

\$91,536,076

Merritt College

\$12,921,021

District Administrative Center (DAC)

\$59,506,209

District-Wide (Laney, Merritt, Alameda, Berkeley, & DAC)

\$<15,241,638>

Interest Allocated by Board Approved Budget Transfers

### \$390 Million

Voter Approved June 6, 2006



# **Bond Sales**

| CGE DIS   | Date           | Expenditures | Balance       |
|---|----------------|--------------|---------------|
| Bonds Sold Information                          |                |              |               |
| Measure A Bond Approved by Voters               | June-2006      |              | 390,000,000   |
| Measure A Bond Sold                             | August-2006    | 75,000,000   | 315,000,000   |
| Measure A Bond Sold                             | November-2007  | 100,000,000  | 215,000,000   |
| Measure A Bond Sold                             | September-2009 | 100,000,000  | 115,000,000   |
| Measure A Bond Sold                             | June-2016      | 50,000,000   | 65,000,000    |
| Total   |                | 325,000,000  | 65,000,000    |
| Bond Expenditures as of June 30, 2016*          |                | 282,113,055  |               |
| Measure A Bond Subtotal                         |                | 107,886,945  |               |
| Measure A Interest                              |                |              | 14,435,679    |
| Measure A Encumbrances                          |                |              | (8,321,373)   |
| Measure A Commitments                           |                |              | (103,921,300) |
| Measure A Bond Balance Available of the Total B | ond            | ,            | 10,079,951    |

<sup>\*</sup> Fiscal Year End Numbers Not Finalized




# **Gross Square Footage by Location**



| College                                    | Number of Buildings | Gross Assignable Square Footage (GSF) | Assignable Square Footage (ASF) |
|--|---------------------|---------------------------------------|---------------------------------|
| Berkeley City College                      | 1                   | 165,690                               | 87,037                          |
| Milvia Property Acquisition                | 1                   | 25,374                                | 20,000                          |
| Berkeley City College Total                | 2                   | 191,064                               | 107,037                         |
| College of Alameda                         | 20                  | 297,133                               | 217,398                         |
| Laney College                              | 20                  | 544,366                               | 365,305                         |
| Merritt College                            | 21                  | 360,453                               | 174,125                         |
| Barbara Lee Science & Allied Health Center | 1                   | 106,000                               | 60,224                          |
| Merritt College Total                      | 22                  | 466,453                               | 234,349                         |
| District Administrative Center (DAC)       | 10                  | 120,665                               | 93,856                          |
| TOTALS:                                    | 74                  | 1,619,681                             | 1,017,945                       |

Source:



State Chancellor's Office – FUSION (Facilities Utilization Space Inventory Options Net) Program.

(as of June 28, 2016) Includes updated information for Berkeley City College.

Milvia Property Aquisition for Berkeley City College and Barbara Lee Science & Allied Health Center at Merritt College



ASF- Assignable Square Footage includes: Classrooms, Offices, Library, Audio Visual/Tech, & Other





# Measure A Bond Expenditures

(Expenses, Encumbrances, & Commitments)

# Our Colleges

What's Happening







# Berkeley City College

|      |                                    | Current<br>Status | Budget     | Expenses   | Encumbrances | Commitments | Balance |
|------|------------------------------------|-------------------|------------|------------|--------------|-------------|---------|
| Ca   | pital Projects                     |                   |            |            |              |             |         |
| 2421 | New Acquisitions <sup>1</sup>      | On-Going          | 10,784,140 | 4,060,875  | 1,181,358    | 5,541,907   | -       |
| 2422 | Photovoltaic                       | Complete          | 363,190    | 363,190    | -            | -           | 0       |
| 2474 | Health Clinic                      | Planning          | 400,000    | -          | -            | 400,000     | -       |
| То   | tal Capital Projects               |                   | 11,547,330 | 4,424,064  | 1,181,358    | 5,941,907   | 0       |
| Mo   | odernization Projects              |                   |            |            |              |             |         |
| 2335 | Build-out & Multi-purpose 1        | Complete          | 9,288,000  | 8,236,015  | -            | 1,051,986   | -       |
| 2323 | Bldg Improvements (Small Projects) | Complete          | 1,515,311  | 1,490,730  | -            | -           | 24,581  |
| То   | tal Modernization Projects         |                   | 10,803,311 | 9,726,744  | -            | 1,051,986   | 24,581  |
| Pr   | ocurement                          |                   |            |            |              |             |         |
| 2412 | Furniture, Fixtures, & Equipment   | Complete          | 1,432,433  | 1,432,433  | -            | -           | -       |
| 2413 | IT                                 | On-Going          | 1,634,943  | 976,486    | -            | -           | 658,457 |
| То   | tal Procurement                    |                   | 3,067,376  | 2,408,919  | -            | -           | 658,457 |
| Gr   | and Total                          |                   | 25,418,017 | 16,559,727 | 1,181,358    | 6,993,892   | 683,039 |

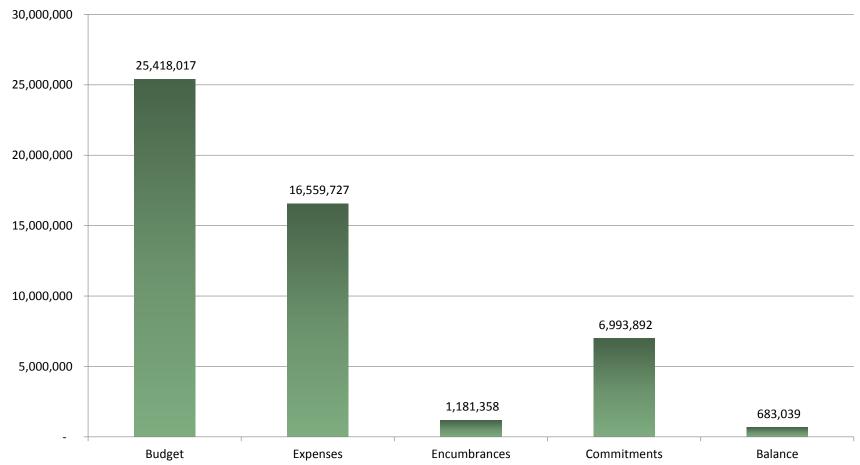
<sup>&</sup>lt;sup>1</sup>New Acquisitions & Built-Out & Multi-Purpose - Committed to the modernization of 2118 Milvia Street, Berkeley, CA Property.

Fiscal Year End Numbers Not Finalized



# Berkeley City College

2006 through June 30, 2016\*



\* Fiscal Year End Numbers Not Finalized



# College of Alameda

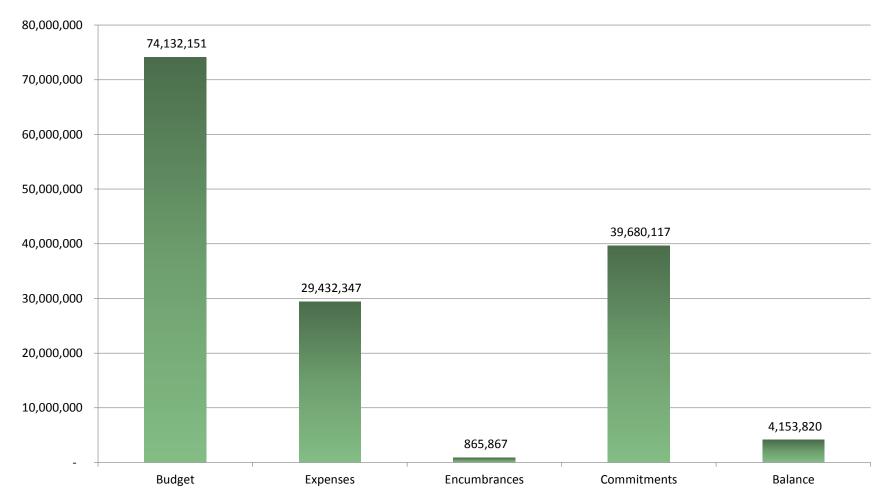
2006 through June 30, 2016\*

|          |                                     | Current Status         | Budget     | Expenses   | <b>Encumbrances</b> | Commitments | Balance   |
|----------|-------------------------------------|------------------------|------------|------------|---------------------|-------------|-----------|
| Ca       | pital Projects                      |                        |            |            |                     |             |           |
| 2361     | Bldg C, New Building <sup>1</sup>   | On-Going               | 38,103,948 | 1,858,159  | 19,399              | 36,226,390  | -         |
| Мо       | dernization Projects                |                        |            |            |                     |             |           |
| 2341     | Bldg "A" Welcome Center             | Complete               | 3,896,052  | 3,896,052  | -                   | -           | (0)       |
| 2315     | Bldg Modernization (Small Projects) | Complete               | 9,856,296  | 9,663,481  | -                   | -           | 192,815   |
| 2320     | Sidewalks                           | Complete               | 2,636,779  | 2,636,779  | -                   | -           | 0         |
| 2398     | Infrastructure-Utilities            | On-Going               | 696,044    | 62,024     | -                   | 634,020     | -         |
| 2347     | Access Road                         | Complete               | 723,328    | 669,355    | -                   | -           | 53,973    |
| 2399     | Swing Space <sup>1</sup>            | On-Going               | 1,903,612  | 103,680    | -                   | 1,799,932   | -         |
| 2345     | 860 Atlantic                        | Complete               | 6,990,645  | 6,990,646  | -                   | -           | (1)       |
| 2438     | Veterans Center                     | On-Going               | 395,000    | 349,914    | 11,083              | 34,003      | -         |
| 2461     | Modernization Bldg B (FPP) *        | Conceptual<br>Planning | 40,970     | 40,970     | -                   | -           | -         |
| 2464     | Aviation School Parking Lot         | Complete               | 10,000     | 9,800      | -                   | -           | 200       |
| 2469     | Chemistry Hood                      | Planning               | 299,000    | 98,504     | 2,508               | 197,988     | -         |
| 2472     | Health Clinic                       | Planning               | 400,000    | -          | -                   | 400,000     | -         |
| 2476     | Paint Exterior Buildings            | Planning               | 384,000    | 2,466      | -                   | 381,534     | -         |
| 2482     | COA Auto Technology                 | Conceptual<br>Planning | 6,250      |            |                     | 6,250       |           |
|          | al Modernization Projects           | Flatilling             | 28,237,976 | 24,523,672 | 13,591              | 3,453,727   | 246,986   |
| 100      | ar wodernization i Tojects          |                        | 20,237,970 | 24,323,072 | 13,391              | 3,433,727   | 240,900   |
| Pro      | ocurement                           |                        |            |            |                     |             |           |
| 2410     | Furniture, Fixtures, & Equipment    | On-Going               | 4,080,408  | 2,572,748  | 282,963             | -           | 1,224,697 |
| 2411     | IT                                  | On-Going               | 2,872,879  | 477,769    | 549,914             | -           | 1,845,196 |
| Tot      | al Procurement                      |                        | 6,953,287  | 3,050,517  | 832,877             | -           | 3,069,893 |
| Oth      | ner                                 |                        |            |            |                     |             |           |
| 2420     | Unallocated/Contingency Funds       |                        | 836,940    | -          | -                   | -           | 836,940   |
| Gra      | and Total                           |                        | 74,132,151 | 29,432,347 | 865,867             | 39,680,117  | 4,153,820 |
| Fiscal Y | Year End Numbers Not Finalized      |                        |            |            |                     | <u> </u>    |           |

Fiscal Year End Numbers Not Finalized



# College of Alameda



<sup>\*</sup> Fiscal Year End Numbers Not Finalized



# Laney College


| AAAAA |   | Current<br>Status      | Budget     | Expenses   | Encumbrances | Commitments | Balance |
|-------|---|------------------------|------------|------------|--------------|-------------|---------|
| Ca    | apital Projects                               |                        |            |            |              |             |         |
| 2383  | New Library & Learning Center                 | On-Going               | 31,978,352 | 207,125    | 46,536       | 31,724,691  | -       |
| 2338  | Athletic & Fieldhouse                         | Complete               | 19,817,959 | 19,817,950 | -            | -           | 9       |
| 2371  | Photovoltaic                                  | Complete               | 4,095,314  | 4,059,596  | -            | 35,718      | -       |
| 2437  | New Sustainability Bldg (B.E.S.T. Center)     | On-Going               | 6,550,331  | 1,183,949  | 4,333,131    | 1,033,250   | -       |
| To    | tal Capital Projects                          |                        | 62,441,956 | 25,268,621 | 4,379,667    | 32,793,659  | 9       |
| Me    | odernization Projects                         |                        |            |            |              |             |         |
| 2322  | Beginners Inn & Dining Room                   | Complete               | 7,275,736  | 7,275,736  | -            | -           | (0)     |
| 2318  | Student Center                                | On-Going               | 18,349,669 | 2,640,152  | 429,993      | 15,279,523  | -       |
| 2314  | Bldg Modernization (Small Projects)           | On-Going               | 24,004,696 | 23,557,805 | 406,835      | -           | 40,056  |
| 2389  | Tower Renovation                              | Complete               | 8,022,910  | 7,676,623  | 208,027      | 138,261     | -       |
| 2423  | Infrastructure-Utilities                      | On-Going               | 92,039     | -          | -            | -           | 92,039  |
| 2460  | Health Clinic                                 | On-Going               | 800,000    | 74,800     | -            | 725,200     | -       |
| 2336  | Swing Space                                   | On-Going               | 2,691,656  | 2,132,188  | -            | 559,468     | -       |
| 2348  | ADA Renovations                               | Complete               | 3,714,787  | 3,714,786  | -            | -           | 1       |
| 2350  | HVAC in Classrooms, F & G *                   | Complete               | 40         | 40         | -            | -           | 0       |
| 2392  | Stair Repair                                  | Complete               | 55,202     | 55,193     | -            | -           | 9       |
| 2436  | Master Plan                                   | Complete               | 492,000    | 479,344    | -            | -           | 12,656  |
| 2439  | Emergency Kitchen Ventilation Improvements    | On-Going               | 100,000    | 58,998     | 23,455       | 17,547      | -       |
| 2462  | New Math and Science Center (FPP) **          | Conceptual<br>Planning | 44,600     | 44,600     | -            | -           | -       |
| 2465  | Waterproofing and Intrusion Remediation       | Complete               | 99,500     | 85,882     | -            | -           | 13,618  |
| 2470  | Breezeways-Drainage & Pavement Project Design | Complete               | 915,204    | 816,717    | -            | -           | 98,487  |
| 2468  | Tower & Portable Modular Moves                | Complete               | 40,000     | 32,530     | -            | -           | 7,470   |
| 2475  | Locker Rooms                                  | Planning               | -          | -          | -            | -           | -       |
| 2481  | Theater (FPP) **                              | Conceptual<br>Planning | 7,520      | -          | -            | 7,520       |         |
| To    | tal Modernization Projects                    |                        | 66,705,559 | 48,645,394 | 1,068,310    | 16,727,519  | 264,336 |

Fiscal Year End Numbers Not Finalized

Most of HVAC in Classrooms F & G Project was paid out of Small Projects.

Board Approved Budget Transfer #28 leaving \$40 to cover the expense for Printing


<sup>\*\*</sup>Full Project Planning



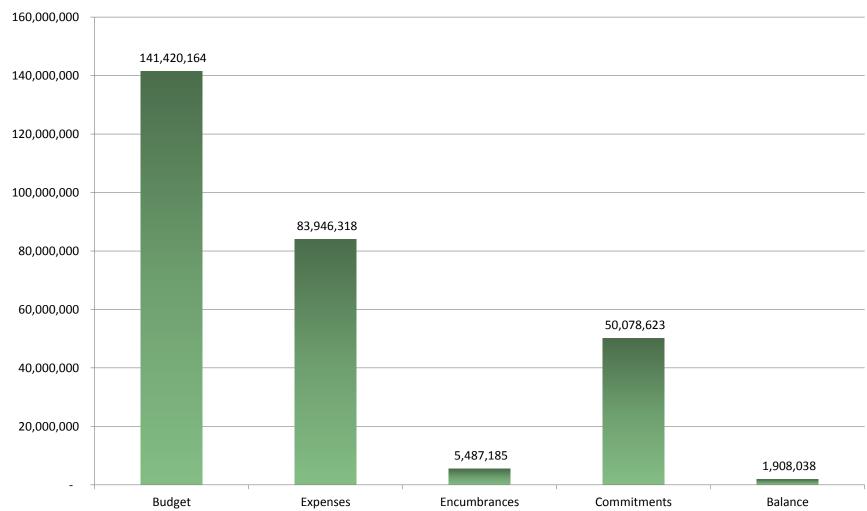
# Laney College Continued from page 13

|                                       | Current<br>Status | Budget      | Expenses   | Encumbrances | Commitments | Balance   |
|---------------------------------------|-------------------|-------------|------------|--------------|-------------|-----------|
| Procurement                           |                   |             |            |              |             |           |
| 2301 Furniture, Fixtures, & Equipment | On-Going          | 7,246,072   | 6,649,419  | 39,208       | 557,445     | -         |
| 2415 IT                               | On-Going          | 5,008,796   | 3,365,103  | -            | -           | 1,643,693 |
| Total Procurement                     |                   | 12,254,868  | 10,014,522 | 39,208       | 557,445     | 1,643,693 |
| Other                                 |                   |             |            |              |             |           |
| 2424 Unallocated/Contingency Funds    |                   | 17,781      | 17,781     | -            | -           | -         |
| Grand Total                           |                   | 141,420,164 | 83,946,318 | 5,487,185    | 50,078,623  | 1,908,038 |

<sup>\*</sup> Fiscal Year End Numbers Not Finalized



# Laney College





# Merritt College

| COLLEGI |  | Current<br>Status      | Budget     | Expenses   | Encumbrances | Commitments | Balance |
|---------|--|------------------------|------------|------------|--------------|-------------|---------|
| Сар     | oital Projects                             |                        |            |            |              |             |         |
| 2353    | Barbara Lee Science & Allied Health Center | On-Going               | 49,826,090 | 47,544,711 | 351,736      | 1,929,644   | -       |
| 2358    | Photovoltaic                               | Complete               | 7,867,544  | 7,867,544  | -            | -           | 0       |
| 2425    | Child Development Center                   | Complete               | -          | -          | -            | -           | -       |
| 2473    | Health Clinic                              | Planning               | 400,000    | -          | -            | 400,000     |         |
| Tota    | al Capital Projects                        |                        | 58,093,634 | 55,412,255 | 351,736      | 2,329,644   | 0       |
| Мос     | dernization Projects                       |                        |            |            |              |             |         |
| 2324    | Bldg L Library/Learning Resource Center    | Complete               | 7,237,181  | 7,151,264  | -            | -           | 85,917  |
| 2355    | Infrastructure-Utilities                   | Complete               | 8,160,000  | 8,152,876  | 2,766        | -           | 4,358   |
| 2372    | Bldg Modernization (Small Projects)        | Complete               | 9,519,500  | 9,510,774  | 10,326       | (1,600)     | -       |
| 2342    | Swing Space                                | Complete               | 11,800     | 11,800     | -            | -           | 0       |
| 2356    | Genomics (860 Atlantic, Alameda) *         | Complete               | 346,743    | 346,743    | -            | -           | (0)     |
| 2463    | Horticulture Bldg Modernization (FPP) **   | Conceptual<br>Planning | 48,450     | 42,200     | -            | 6,250       | -       |
| 2360    | Africana Center                            | Complete               | 399,500    | 399,499    | -            | -           | 1       |
| Tota    | al Modernization Projects                  |                        | 25,723,174 | 25,615,157 | 13,092       | 4,650       | 90,276  |

Genomics was transferred to 860 Atlantic Project for consolidation and interim housing until the science building at Merritt College was built. Board Approved Budget Transfer #38 did not leave enough in the Genomics Project number to cover the expenses charged to it, but a Budget Transfer from Merritt College Measure A will rectify this.

<sup>\*\*</sup>Full Project Planning



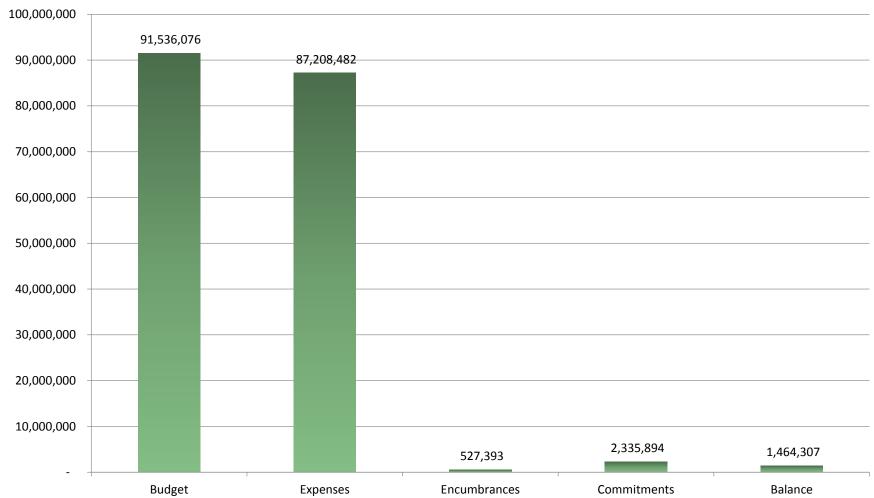
# Merritt College Continued from page 16

| Pro  | curement                         | Current<br>Status | Budget     | Expenses   | Encumbrances | Commitments | Balance   |
|------|----------------------------------|-------------------|------------|------------|--------------|-------------|-----------|
| 2416 | Furniture, Fixtures, & Equipment | On-Going          | 5,035,059  | 4,063,054  | -            | -           | 972,005   |
| 2364 | ІТ                               | On-Going          | 2,458,967  | 2,118,017  | 162,566      | -           | 178,384   |
| Tota | al Procurement                   |                   | 7,494,026  | 6,181,071  | 162,566      | -           | 1,150,389 |
| Oth  | er                               |                   |            |            |              |             |           |
| 2428 | Unallocated/Contingency Funds    |                   | 225,242    | -          | -            | 1,600       | 223,642   |
| Gra  | nd Total                         |                   | 91,536,076 | 87,208,482 | 527,393      | 2,335,894   | 1,464,307 |

<sup>\*</sup> Fiscal Year End Numbers Not Finalized



# Merritt College



# CONTRECE DISTRICT

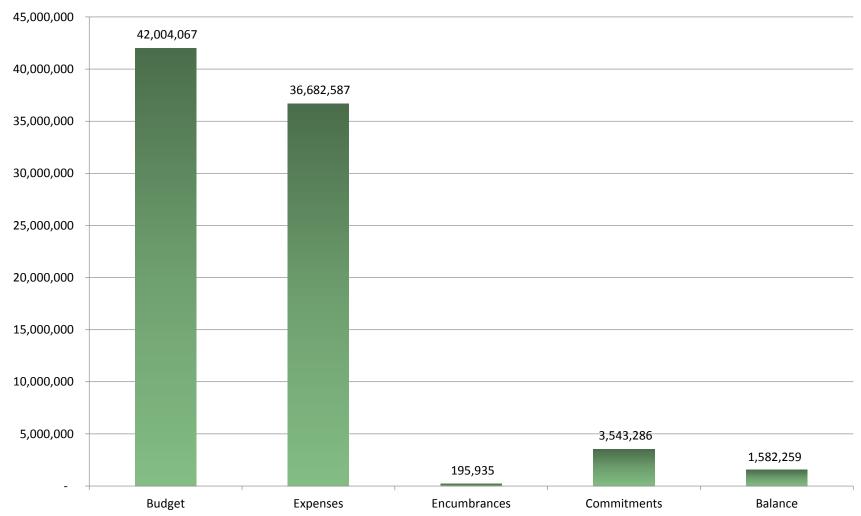
### District-Wide (Laney, Merritt, Alameda, Berkeley, & DAC)

| CLEGE | DISTR  | Current<br>Status | Budget     | Expenses   | Encumbrances | Commitments | Balance   |
|-------|--|-------------------|------------|------------|--------------|-------------|-----------|
| Ca    | pital Projects                                     |                   |            |            |              |             |           |
| 2433  | Solar/Sustainability                               | On-Going          | 1,692,543  | 65,533     | 6,205        | 1,620,805   |           |
| Tot   | al Capital Projects                                |                   | 1,692,543  | 65,533     | 6,205        | 1,620,805   | -         |
| Мо    | dernization Projects                               |                   |            |            |              |             |           |
| 2325  | Elevator Upgrades                                  | On-Going          | 250,000    | 26,539     | -            | -           | 223,461   |
| 2326  | Lighting   | Complete          | 518,690    | 518,690    | -            | -           | -         |
| 2328  | Security   | Complete          | 6,069,398  | 6,156,367  | -            | (86,969)    | -         |
| 2334  | Signage  | On-Going          | 2,930,500  | 1,870,827  | 6,065        | -           | 1,053,608 |
| 2337  | Recycling  | Complete          | 299,669    | 283,830    | -            | -           | 15,839    |
| 2340  | Paving & Parking Meters                            | Complete          | 1,584,914  | 1,584,914  | -            | -           | -         |
| 2344  | Renewable Energy                                   | Complete          | 2,146,450  | 2,146,450  | -            | -           | -         |
| 2351  | Water Fountains                                    | Complete          | 455,004    | 455,004    | -            | -           | 1         |
| 2363  | Facility Master Planing                            | Complete          | 100,000    | 87,388     | -            | -           | 12,612    |
| 2368  | Smart Classrooms                                   | On-Going          | 9,868,141  | 8,378,723  | -            | 1,283,151   | 206,267   |
| 2378  | Library Technology                                 | Complete          | 275,000    | 248,532    | -            | -           | 26,468    |
| 2429  | District-Wide Emergency Blue Phones                | On-Going          | 300,000    | 39,550     | -            | 260,450     | -         |
| 2430  | ADA Upgrade Studies & Assessment for COA & Merritt | Complete          | 250,000    | 1,736      | 119,955      | 128,309     | -         |
| 2435  | Access Control & Motion                            | On-Going          | 440,000    | 38,750     | 63,710       | 337,540     | -         |
| 2704  | District-wide Athletic Fields Renovations          | Complete          | 2,305,650  | 2,280,634  | -            | -           | 25,016    |
| Tot   | al Modernization Projects                          |                   | 27,793,416 | 24,117,935 | 189,730      | 1,922,481   | 1,563,270 |
| Pro   | ocurement  |                   |            |            |              |             |           |
| 2357  | IT Infrastructure                                  | On-Going          | 12,000,000 | 11,981,011 | -            | -           | 18,989    |
| 2379  | Moodle   | Complete          | 83,103     | 83,103     | -            | -           | (0)       |
| 2380  | Financial Aid System                               | Complete          | 435,005    | 435,005    | -            | -           |           |
| Tot   | al Procurement                                     |                   | 12,518,108 | 12,499,119 | -            | -           | 18,989    |
| Gra   | and Total  |                   | 42,004,067 | 36,682,587 | 195,935      | 3,543,286   | 1,582,259 |

<sup>\*</sup> Fiscal Year End Numbers Not Finalized



### District-Wide (Laney, Merritt, Alameda, Berkeley, & DAC)





# District-Wide Capital and Modernization Projects 2006 through June 30, 2016\*

#### **Capital Projects by College**

|                        | Budget      | Expenses   | Encumbrances | Commitments | Balance |
|------------------------|-------------|------------|--------------|-------------|---------|
| Berkeley City College  | 11,547,330  | 4,424,064  | 1,181,358    | 5,941,907   | 0       |
| College of Alameda     | 38,103,948  | 1,858,159  | 19,399       | 36,226,390  | -       |
| Laney College          | 62,441,956  | 25,268,621 | 4,379,667    | 32,793,659  | 9       |
| Merritt College        | 58,093,634  | 55,412,255 | 351,736      | 2,329,644   | 0       |
| District-Wide          | 1,692,543   | 65,533     | 6,205        | 1,620,805   |         |
| Total Capital Projects | 171,879,411 | 87,028,631 | 5,938,365    | 78,912,406  | 9       |

#### **Modernization Projects District-Wide**

|                                | Budget      | Expenses    | Encumbrances | Commitments | Balance   |
|--------------------------------|-------------|-------------|--------------|-------------|-----------|
| Berkeley City College          | 10,803,311  | 9,726,744   | -            | 1,051,986   | 24,581    |
| College of Alameda             | 28,237,976  | 24,523,672  | 13,591       | 3,453,727   | 246,986   |
| Laney College                  | 66,705,559  | 48,645,394  | 1,068,310    | 16,727,519  | 264,336   |
| Merritt College                | 25,723,174  | 25,615,157  | 13,092       | 4,650       | 90,276    |
| District Administration Center | 10,161,743  | 9,095,322   | -            | 889,519     | 176,902   |
| District-Wide                  | 27,793,416  | 24,117,935  | 189,730      | 1,922,481   | 1,563,270 |
| Total Modernization Projects   | 169,425,179 | 141,724,224 | 1,284,722    | 24,049,880  | 2,366,352 |

Fiscal Year End Numbers Not Finalized



### Total Recap for Furniture, Fixtures, & Equipment and IT/Computers

|                                  | Budget     | Expenses   | Encumbrances | Commitments | Balance   |
|----------------------------------|------------|------------|--------------|-------------|-----------|
| Procurement                      |            |            |              |             |           |
| Berkeley City College            |            |            |              |             |           |
| Furniture, Fixtures, & Equipment | 1,432,433  | 1,432,433  | -            | -           | -         |
| IT Computers                     | 1,634,943  | 976,486    | -            | -           | 658,457   |
|                                  | 3,067,376  | 2,408,919  | -            | -           | 658,457   |
| College of Alameda               |            |            |              |             |           |
| Furniture, Fixtures, & Equipment | 4,080,408  | 2,572,748  | 282,963      | -           | 1,224,697 |
| IT Computers                     | 2,872,879  | 477,769    | 549,914      | -           | 1,845,196 |
|                                  | 6,953,287  | 3,050,517  | 832,877      | -           | 3,069,893 |
| Laney College                    |            |            |              |             |           |
| Furniture, Fixtures, & Equipment | 7,246,072  | 6,649,419  | 39,208       | 557,445     | -         |
| IT Computers                     | 5,008,796  | 3,365,103  | -            | -           | 1,643,693 |
|                                  | 12,254,868 | 10,014,522 | 39,208       | 557,445     | 1,643,693 |
| Merritt College                  |            |            |              |             |           |
| Furniture, Fixtures, & Equipment | 5,035,059  | 4,063,054  | -            | -           | 972,005   |
| IT Computers                     | 2,458,967  | 2,118,017  | 162,566      | -           | 178,384   |
|                                  | 7,494,026  | 6,181,071  | 162,566      | -           | 1,150,389 |
| District Administration          |            |            |              |             |           |
| Furniture, Fixtures, & Equipment | 2,759,278  | 1,829,366  | 63,634       | 5,000       | 861,277   |
| District-Wide                    |            |            |              |             |           |
| IT Infrastructure                | 12,518,108 | 12,499,119 | -            | -           | 18,989    |
| Total Procurement                | 45,046,943 | 35,983,514 | 1,098,285    | 562,445     | 7,402,699 |

<sup>\*</sup> Fiscal Year End Numbers Not Finalized





### District Administration Center (DAC)



## What's Happening







### District Administration Center (DAC)

2006 through June 30, 2016\*

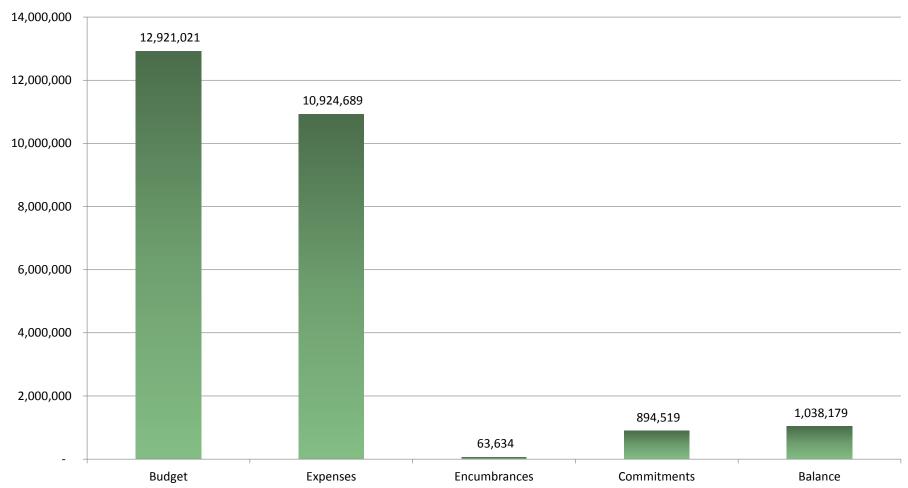
|      |                                    | Current<br>Status | Budget     | Expenses   | Encumbrances | Commitments | Balance   |
|------|------------------------------------|-------------------|------------|------------|--------------|-------------|-----------|
| Мо   | dernization Projects               |                   |            |            |              |             |           |
| 2321 | District Office Renovation         | Complete          | 1,853,494  | 1,853,494  | -            | -           | (0)       |
| 2349 | Emergency Generators               | On-Going          | 441,421    | 268,141    | -            | -           | 173,280   |
| 2359 | HVAC for main District Office      | Complete          | 1,446,376  | 1,446,376  | -            | -           | 0         |
| 2346 | Add'l Space for IT                 | On-Going          | 30,931     | 10,481     | -            | 20,450      | -         |
| 2443 | IT Manged Print                    | On-Going          | 51,000     | -          | -            | 51,000      | -         |
| 2449 | IT Time and Labor                  | On-Going          | 818,069    | -          | -            | 818,069     | -         |
| 2434 | DAC Service Centers                | Complete          | 3,534,117  | 3,534,117  | -            | -           | -         |
| 2343 | Sidewalks & International Modulars | Complete          | 1,619,245  | 1,619,245  | -            | -           | 0         |
| 2458 | IT Cloud & Virtualization          | On-Going          | 300,000    | 296,379    | -            | -           | 3,621     |
| 2417 | DAC Modular Purchase               | Complete          | 67,090     | 67,090     | -            | -           | 1         |
| To   | tal Modernization Projects         |                   | 10,161,743 | 9,095,322  | -            | 889,519     | 176,902   |
| Pro  | ocurement                          |                   |            |            |              |             |           |
| 2418 | Furniture, Fixtures, & Equipment   | On-Going          | 2,759,278  | 1,829,366  | 63,634       | 5,000       | 861,277   |
| Gra  | and Total                          |                   | 12,921,021 | 10,924,689 | 63,634       | 894,519     | 1,038,179 |

#### \* Fiscal Year End Numbers Not Finalized



### District Administration Center (DAC)

2006 through June 30, 2016\*



\* Fiscal Year End Numbers Not Finalized





### Measure A Bond Program Management



### What's Happening







# Overhead Detail of Expenses

2006 through June 30, 2016\*

| Ex | penses |
|----|--------|
|----|--------|

#### **Overhead**

|             | Scheduling                      | 370,572    |
|-------------|---------------------------------|------------|
|             | Program Mgmt                    | 1,120,940  |
|             | Design Mgmt                     | 479,649    |
|             | Legal                           | 1,531,474  |
|             | Salaries                        | 8,232,047  |
|             | Certified Payroll Compliance ** | 974,957    |
|             | Special Reporting               | 356,663    |
|             | Other Contracted Services*      | 935,152    |
| Total Overh | ead                             | 14,001,455 |

<sup>\*</sup>Outreach for Small Local Business Enterprises and Small Emerging Local Business Enterprises in the Districts market area, Special Reporting, Inspections, Public Communications, etc...

#### \* Fiscal Year End Numbers Not Finalized

<sup>\*\*</sup> A Journal Entry will be created to have the fees offset to the projects.






# Overall Recap



# By Activities







# Measure A Capital Outlay Summary

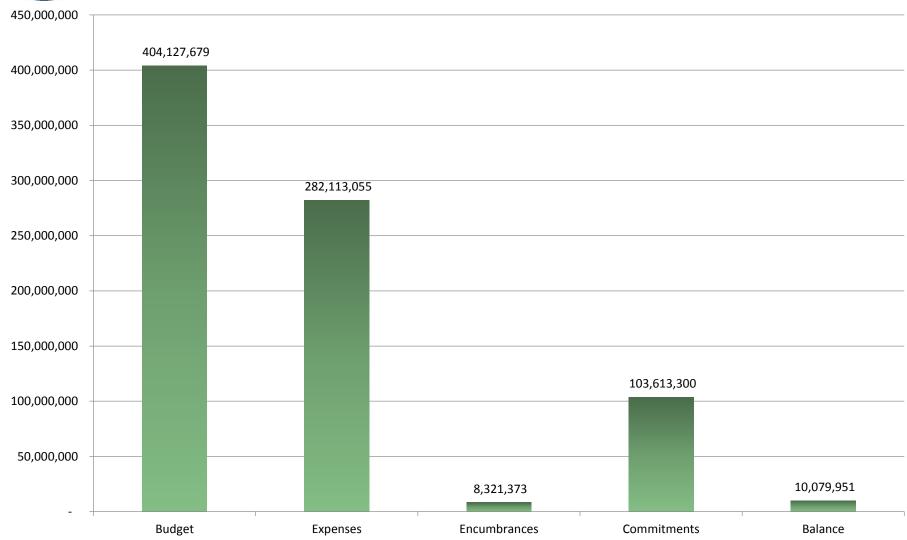
| Capital Projects                  | Budget                                | Expenses                              | Encumbrances         | Commitments             | Available Budget |
|-----------------------------------|---------------------------------------|---------------------------------------|----------------------|-------------------------|------------------|
| • •                               | 11,547,330                            | 4 424 064                             | 4 404 250            | 5 044 007               | 0                |
| Berkeley City College             | 38,103,948                            | 4,424,064<br>1,858,159                | 1,181,358<br>19,399  | 5,941,907<br>36,226,390 | U                |
| College of Alameda  Laney College | 62,441,956                            | 25,268,621                            | 4,379,667            | 32,793,659              | 9                |
| -                                 |                                       |                                       | 4,379,667<br>351,736 |                         |                  |
| Merritt College District-Wide     | 58,093,634                            | 55,412,255<br>65,533                  | 6,205                | 2,329,644<br>1,620,805  | 0                |
|                                   | 1,692,543                             | · · · · · · · · · · · · · · · · · · · |                      |                         | 9                |
| Total Capital Projects            | 171,879,411                           | 87,028,631                            | 5,938,365            | 78,912,406              | 9                |
| Modernization Projects            |                                       |                                       |                      |                         |                  |
| Berkeley City College             | 10,803,311                            | 9,726,744                             | -                    | 1,051,986               | 24,581           |
| College of Alameda                | 28,237,976                            | 24,523,672                            | 13,591               | 3,453,727               | 246,986          |
| Laney College                     | 66,705,559                            | 48,645,394                            | 1,068,310            | 16,727,519              | 264,336          |
| Merritt College                   | 25,723,174                            | 25,615,157                            | 13,092               | 4,650                   | 90,276           |
| District Administration           | 10,161,743                            | 9,095,322                             | -                    | 889,519                 | 176,902          |
| District -Wide                    | 27,793,416                            | 24,117,935                            | 189,730              | 1,922,481               | 1,563,270        |
| Total Modernization Projects      | 169,425,179                           | 141,724,224                           | 1,284,722            | 24,049,880              | 2,366,352        |
| Procurement                       |                                       |                                       |                      |                         |                  |
| Berkeley City College             | 3,067,376                             | 2,408,919                             | -                    | -                       | 658,457          |
| College of Alameda                | 6,953,287                             | 3,050,517                             | 832,877              | -                       | 3,069,893        |
| Laney College                     | 12,254,868                            | 10,014,522                            | 39,208               | 557,445                 | 1,643,693        |
| Merritt College                   | 7,494,026                             | 6,181,071                             | 162,566              | -                       | 1,150,389        |
| District Administration           | 2,759,278                             | 1,829,366                             | 63,634               | 5,000                   | 861,277          |
| District -Wide                    | 12,518,108                            | 12,499,119                            | -                    | -                       | 18,989           |
| Total Procurement                 | 45,046,943                            | 35,983,514                            | 1,098,285            | 562,445                 | 7,402,699        |
| Other*                            |                                       |                                       |                      |                         |                  |
| College of Alameda                | 836,940                               | -                                     | -                    | -                       | 836,940          |
| Laney College                     | 17,781                                | 17,781                                | -                    | -                       | -                |
| Merritt College                   | 225,242                               | ·<br>-                                | -                    | 1,600                   | 223,642          |
| District -Wide                    | 17,502,142                            | 17,358,905                            | <u> </u>             | 86,969                  | 56,268           |
| Total Other                       | 18,582,105                            | 17,376,686                            | -                    | 88,569                  | 1,116,850        |
| Total                             | 404,933,638                           | 282,113,055                           | 8,321,373            | 103,613,300             | 10,885,910       |
| Interest                          | (805,959)                             | -                                     | -                    | -                       | (805,959)        |
| Contingency Reserve               | · · · · · · · · · · · · · · · · · · · | -                                     | -                    | -                       | · •              |
|                                   |                                       |                                       |                      |                         |                  |

<sup>\*</sup> Fiscal Year End Numbers Not Finalized

<sup>\*</sup> Other includes Unallocated Funds, Bond Overhead, DistrictWide Solar/Sustainability, & Acquisition Due Dilligence



### Measure A Capital Outlay Summary



Fiscal Year End Numbers Not Finalized



#### Measure A Bond - Financial Audit Report

Unqualified Opinion of the Independent Auditors (VTD)

#### as of June 30, 2016\*

The 2015 Fiscal Year Independent Auditor's Report is Board Accepted January 26, 2016.



Vavrinek, Trine, Day & Co., LLP

VALUE THE DIFFERENCE

#### INDEPENDENT AUDITOR'S REPORT

Board of Trustees and Independent Citizens' Oversight Committee Peralta Community College District Oakland, California

#### Report on the Financial Statements

We have audited the accompanying financial statements of Peralta Community College District (the District). Measure A General Obligation Bonds' Fund (Measure A Bonds' Fund, Election 2006), as of and for the year ended June 30, 2015, and the related notes to the financial statements, as listed in the Table of Contents.

#### Management's Responsibility for the Financial Statements

Management is responsible for the preparation and fair presentation of these financial statement in accordance with accounting principles generally accepted in the United States of America; this includes the design, implementation, and maintenance of internal control relevant to the preparation and fair presentation of financial statements that are free from material misstatement, whether due to fraud or error.

#### Auditor's Responsibility

Our responsibility is to express an opinion on these financial statements based on our audit. We conducted our audit in accordance with auditing standards generally accepted in the United States of America and the standards applicable to financial audits contained in Government Auditing Standards, issued by the Comptroller General of the United States. Those standards require that we plan and perform the audit to obtain reasonable assurance about whether the financial statements are free of material misstatement.

An audit involves performing procedures to obtain audit evidence about the amounts and disclosures in the financial statements. The procedures selected depend on the auditor's judgment, including the assessment of the risks of material misstatement of financial statements, whether due to error or fraud. In making those risk assessments, the auditor considers internal control relevant to the District's preparation and fair presentation of the financial statements in order to design audit procedures that are appropriate in the circumstances, but not for the purpose of expressing an opinion on the effectiveness of the District's internal control. Accordingly, we express no such opinion. An audit also includes evaluating the appropriateness of accounting principles used and the reasonableness of significant accounting estimates made by management, as well as evaluating the overall financial statement presentation.

We believe that the audit evidence we have obtained is sufficient and appropriate to provide a basis for our audit opinion.

#### Opinion

In our opinion, the financial statements referred to above present fairly, in all material respects, the financial position of the Measure A General Obligation Bonds' Fund (Measure A Bonds' Fund, Election 2006) of the District at June 30, 2015, and the respective changes in financial position for the year then ended in accordance with accounting principles generally accepted in the United States of America.

#### **Emphasis of Matter**

As discussed in Note 1, the financial statements present only the Measure A Bonds' Fund specific to Measure A General Obligation Bonds' Fund, Election 2006, and are not intended to present fairly the financial position and changes in financial position of the District in accordance with accounting principles generally accepted in the United States of America.

#### Other Reporting Required by Government Auditing Standards

In accordance with Government Auditing Standards, we have also issued our report dated December 22, 2015, on our consideration of the District's Measure A General Obligation Bonds' Fund (Measure A Bonds' Fund, Election 2006) internal control over financial reporting and on our tests of its compliance with certain provisions of laws, regulations, contracts, and grant agreements and other matters. The purpose of that report is to describe the scope of our testing of internal control over financial reporting and compliance and the results of that testing, and not to provide an opinion on the internal control over financial reporting or on compliance. That report is an integral part of an audit performed in accordance with Government Auditing Standards in considering the District's Measure A General Obligation Bonds' Fund (Measure A Bonds' Fund, Election 2006) internal control over financial reporting and compliance. Accordingly, this communication is not suitable for any other purpose.

Rancho Cucamonga, California

Vaurunek Stine, Day ! Co. LLP

December 22, 2015



#### Measure A Bond - Performance Audit Report

Unqualified Opinion of the Independent Auditors (VTD)

#### as of June 30, 2016\*

The 2015 Fiscal Year Independent Auditor's Report is Board Accepted January 26, 2016.



VALUE THE DIFFERENCE

#### INDEPENDENT AUDITOR'S REPORT ON PERFORMANCE

Board of Trustees and Independent Citizens' Oversight Committee Peralta Community College District Oakland, California

We were engaged to conduct a performance audit of Peralta Community College District (the District) Proposition 39 Measure A General Obligation Bonds' Fund (the Measure A Bonds' Fund) for the year ended June 30, 2015.

We conducted this performance audit in accordance with the standards applicable to performance audits contained in Government Auditing Standards issued by the Comptroller General of the United States. Those standards require that we plan and perform the audit to obtain sufficient, appropriate evidence to provide a reasonable basis for our conclusion based on our audit objectives. We believe that the evidence obtained provides a reasonable basis for our conclusions based on our audit objectives.

Our audit was limited to the objectives listed within the report which includes determining the District's compliance with the performance requirements as referred to in Proposition 39 and outlined in Article XIIIA, Section 1(b)(3)(C) of the California Constitution. Management is responsible for the District's compliance with those requirements.

In planning and performing our performance audit, we obtained an understanding of the District's internal control in order to determine if the internal controls were adequate to help ensure the District's compliance with the requirements of Proposition 39 and outlined in Article XIIIA, Section 1(b)(3)(C) of the California Constitution, but not for the purpose of expressing an opinion of the effectiveness of the District's internal control. Accordingly, we do not express an opinion on the effectiveness of the District's internal control.

The results of our tests indicated that the District expended the Proposition 39 Measure A General Obligation Bonds' Fund only for the specific projects approved by the voters, in accordance with Proposition 39 and outlined in Article XIIIA, Section 1(b)(3)(C) of the California Constitution.

Rancho Cucamonga, California

Vaurnik, Sine, Day! Co. LLP

December 22, 2015